

Official Basketball Box Score - Final Ohio at Texas St. 11/24/24 The HTC Center, Conway, SC 2024-25 Men's Basketball

Officials: Les Jones, Nick Terry, Ben Stirt

Ohio	- 65		Red	cord: 2-	5														
				FG	3P	FT	Re	bou	Inds	Fo	uls	ΤР	AS	то	ST	Blo	cks	+/-	
NO.	Name	Ν	Min	M-A	M-A	M-A	OR	DR	тот	PF	FD	15	AS	10	31	BS	ва	+/-	1 ^s
10	Aidan Hadaway	F 32	32:16	3-7	1-3	6-8	2	3	5	4	4	13	2	1	2	2	0	-3	
23	AJ Clayton	F 34	84:52	5-13	4-12	4-4	1	4	5	3	3	18	1	1	1	1	0	-6	
1	Elmore James	G 28	28:25	3-5	2-4	2-2	2	1	3	2	1	10	3	0	0	0	0	-3	2'
3	AJ Brown	G 20	20:24	2-6	1-3	1-2	0	2	2	1	1	6	1	1	2	0	1	0	
13	Jackson Paveletzke	G 33	33:35	3-9	0-1	6-9	0	4	4	1	5	12	2	1	2	0	0	-6	
0	Ajay Sheldon	10	6:17	1-3	0-2	0-0	0	1	1	0	0	2	0	2	1	1	0	-7	G
4	Shereef Mitchell	14	4:54	1-3	0-1	0-0	1	1	2	2	0	2	1	0	0	0	1	-8	
35	Vic Searls	12	2:52	1-3	0-0	0-0	0	2	2	2	2	2	0	1	0	0	1	-9	
6	Elijah Elliott	0	6:25	0-3	0-2	0-0	0	0	0	2	0	0	0	0	0	0	1	-3	
Tear	n						2	1	3			0		0					
Tota	ls			19-52	8-28	19-25	8	19	27	17	16	65	10	7	8	4	4	-9	
							•			•			Te	chn	ical	Foul	s::N	ONE	

	Oheet		ul a al
	Shooti	ng By Pe	erioa
1 st	FG%	10-27	37.0%
	3PT%	4-15	26.7%
	FT%	7-11	63.6%
2 nd	FG%	9-25	36.0%
	3PT%	4-13	30.8%
	FT%	12-14	85.7%
GM	FG%	19-52	36.5%
	3PT%	8-28	28.6%
	FT%	19-25	76.0%

Dead Ball Rebounds: 2, 0

exas	St 74		net	cord: 4-3			D .			-	•		1			DL		
				FG	3P	FT	Ке	bou	nds	ьο	Fouls		AS	то	ST	BIO	cks	+/-
NO.	Name		Min	M-A	M-A	M-A	OR	DR	тот	PF	FD	••			•••	BS	BA	• /
1	Tyrel Morgan	F	35:40	3-8	0-1	0-1	2	9	11	2	4	6	4	3	2	1	0	6
9	Tylan Pope	F	22:23	9-14	2-3	4-7	5	5	10	4	4	24	1	1	0	1	0	-2
30	Christian Turner	F	33:50	5-9	0-1	3-4	2	4	6	2	3	13	3	3	0	0	0	6
11	Kaden Gumbs	G	38:42	5-13	0-0	2-2	1	2	3	2	2	12	5	2	1	0	1	12
23	Joshua O'Garro	G	34:18	3-8	0-1	0-0	3	4	7	1	1	6	0	0	2	1	0	4
55	Drue Drinnon		19:42	3-5	1-2	4-4	0	0	0	3	2	11	0	0	1	0	1	8
24	Nate Deer		04:06	0-2	0-0	0-0	1	0	1	0	0	0	0	0	0	1	1	2
6	Austin Green		09:44	1-3	0-0	0-0	2	2	4	2	1	2	0	0	0	0	0	9
5	Bessanty Saragba		01:35	0-1	0-0	0-0	0	1	1	0	0	0	0	0	0	0	1	0
Tean	1						3	2	5			0		1				
Tota	ls			29-63	3-8	13-18	19	29	48	16	17	74	13	10	6	4	4	9
					•		•			•		•	Те	echn	ical	Foul	s::N	ONE

Shooti	ng By Pe	eriod
1 st FG%	15-33	45.5%
3PT%	2-4	50.0%
FT%	3-5	60%
2 nd FG%	14-30	46.7%
3PT%	1-4	25.0%
FT%	10-13	76.9%
GM FG%	29-63	46.0%
3PT%	3-8	37.5%
FT%	13-18	72.2%

Dead Ball Rebounds: 1, 0

	OHIO	TXST	Points from		TVOT					
Biggest lead	2 (1 st 13:48)	o (ond o.oo)	Points from OHIO T		1721	Period I	ру Ре	riod S	coring	
Diggest lead	2 (15, 13:48)	9 (2	Turnovers	4	6		1st	2nd	TOT	
Best Scoring Run	7(2 nd 17:54)	9(1 st 11:14)	Paint	18	50	0,110		_	-	
Lead Changes	1	0	Second Chance	9	19	OHIO	31	34	65	
Times Tied	5	5	Fast Breaks	14	4	TVOT	05	00	74	
Time with Lead	03:44	33:35	Bench	6	13	TXST	35	39	74	





Officials: Les Jones, Nick Terry, Ben Stirt

Period 1

TXST	1 Morgan T 9 Pope T	11 Gumbs K		23 O'Garro J	30 Turner C
OHIO	1 James E 3 Brown A	10 Hadaway	А	13 Paveletzke J	23 Clayton A
Game Time	TXST	Score	Diff		OHIO
20:00	9 POPE T jumpball won			23 CLAYTON A jumpball lo	ost
19:43	11 GUMBS K 2pt FG in the paint, layup made (2)	2-0	2		
19:43	30 TURNER C assist (1)				
19:23	1 MORGAN T steal (1)			13 PAVELETZKE J turnove	r bad pass (1)
19:22	1 MORGAN T foul drawn (1)			10 HADAWAY A foul perso	nal (1 - 1)
18:57	9 POPE T 3pt FG from turnover, jump shot missed				
18:53	23 O'GARRO J offensive rebound (1)				
18:37	30 TURNER C turnover bad pass (1)				
18:12				23 CLAYTON A 3pt FG from	n turnover, jump shot missed
18:09	9 POPE T defensive rebound (1)				
18:00	9 POPE T foul drawn (1)			3 BROWN A foul shooting ((1 - 2)
18:00	9 POPE T free throw 1 - 2 made (1)	3-0	3		
18:00	9 POPE T free throw 2 - 2 missed				
17:59				10 HADAWAY A defensive	rebound (1)
17:50	9 POPE T foul shooting (1 - 1)			1 JAMES E foul drawn (1)	
17:50		3-1	2	1 JAMES E free throw 1 - 2	made (1)
17:50		3-2	1	1 JAMES E free throw 2 - 2	made (2)
17:27	9 POPE T turnover bad pass (1)			13 PAVELETZKE J steal (1	
17:22		3-4	-1		t break from turnover in the paint,
17:22				13 PAVELETZKE J assist (1)
17:04	1 MORGAN T turnover lost ball (1)			13 PAVELETZKE J steal (2)
16:59				3 BROWN A 3pt FG from tu	rnover, jump shot missed
16:49	30 TURNER C defensive rebound (1)				
16:41	9 POPE T 3pt FG , jump shot made (4)	6-4	2		
16:41	1 MORGAN T assist (1)				
16:27		6-7	-1	1 JAMES E 3pt FG , jump s	hot made (5)
16:27				10 HADAWAY A assist (1)	
16:08	9 POPE T 2pt FG in the paint, dunk, made (6)	8-7	1		
16:08	30 TURNER C assist (2)				
15:45				1 JAMES E 3pt FG , jump s	hot missed
15:41				10 HADAWAY A offensive	
15:41					cond chance in the paint, tip-in layu
15:40	11 GUMBS K defensive rebound (1)				
15:34	1 MORGAN T 2pt FG outside the paint, step back jump sho missed	t			
15:30				1 JAMES E defensive rebo	und (1)
15:20				3 BROWN A 3pt FG , jump	shotmissed
15:17	30 TURNER C defensive rebound (2)				
15:13	11 GUMBS K turnover bad pass (1)			3 BROWN A steal (1)	
15:05					n turnover, jump shot missed
15:01	23 O'GARRO J defensive rebound (2)				/
14:46	9 POPE T 2pt FG in the paint, turnaround jump shot made ((8) 10-7	3		





One T	TVAT	0	DW	
Game Time 14:28	TXST	Score	Diff	OHIO
	11 GUMBS K foul shooting (1 - 2)	Timese		13 PAVELETZKE J foul drawn (1)
14:28		Timeou	t media	1
14:28	9 POPE T substitution out			
14:28	55 DRINNON D substitution in			
14:28				1 JAMES E substitution out
14:28				3 BROWN A substitution out
14:28				23 CLAYTON A substitution out
14:28				0 SHELDON A substitution in
14:28				4 MITCHELL S substitution in
14:28		10.0		35 SEARLS V substitution in
14:28		10-8	2	13 PAVELETZKE J free throw 1 - 2 made (1)
14:28		10-9	1	13 PAVELETZKE J free throw 2 - 2 made (2)
13:57	30 TURNER C 2pt FG outside the paint, turnaround jump shot missed			
13:53				35 SEARLS V defensive rebound (1)
13:48		10-11	-1	13 PAVELETZKE J 2pt FG in the paint, layup made (4)
13:48	55 DRINNON D foul shooting (1 - 3)			13 PAVELETZKE J foul drawn (2)
13:48		10-12	-2	13 PAVELETZKE J free throw 1 - 1 made (5)
13:21	11 GUMBS K 2pt FG in the paint, layup missed			
13:17	23 O'GARRO J offensive rebound (3)			
13:17	23 O'GARRO J 2pt FG second chance in the paint, tip-in layup missed			
13:15	30 TURNER C offensive rebound (3)			
13:15	30 TURNER C 2pt FG second chance in the paint, tip-in layup made (2)	12-12	0	
12:45				4 MITCHELL S 3pt FG , jump shot missed
12:43	1 MORGAN T defensive rebound (1)			
12:36	11 GUMBS K 2pt FG in the paint, layup made (4)	14-12	2	
12:15				13 PAVELETZKE J 2pt FG in the paint, layup missed
12:09	1 MORGAN T defensive rebound (2)			
12:03	30 TURNER C turnover lost ball (2)			0 SHELDON A steal (1)
11:58				13 PAVELETZKE J 2pt FG from turnover in the paint, layup missed
11:54	23 O'GARRO J defensive rebound (4)			
11:51	11 GUMBS K foul drawn (1)			35 SEARLS V foul shooting (1 - 3)
11:51		Timeou	t media	
11:51	23 O'GARRO J substitution out			
11:51	30 TURNER C substitution out			
11:51	9 POPE T substitution in			
11:51	24 DEER N substitution in			
11:51				10 HADAWAY A substitution out
11:51				13 PAVELETZKE J substitution out
11:51				6 ELLIOTT E substitution in
11:51				23 CLAYTON A substitution in
11:51	11 GUMBS K free throw fast break 1 - 2 made (5)	15-12	3	
11:51	11 GUMBS K free throw fast break 2 - 2 made (6)	16-12	4	
11:28				6 ELLIOTT E 3pt FG , jump shot missed
11:26	11 GUMBS K defensive rebound (2)			
11:22	11 GUMBS K 2pt FG in the paint, layup missed			
11:19	1 MORGAN T offensive rebound (3)			





Game Time	TXST	Score	Diff	ОНЮ
11:14	9 POPE T 3pt FG second chance, jump shot made (11)	19-12	7	
11:14	11 GUMBS K assist (1)			
10:44		19-14	5	0 SHELDON A 2pt FG in the paint, jump shot made (2)
10:30	1 MORGAN T 2pt FG in the paint, layup made (2)	21-14	7	
10:30	1 MORGAN T foul drawn (2)			6 ELLIOTT E foul shooting (1 - 4)
10:30	11 GUMBS K substitution out			
10:30	23 O'GARRO J substitution in			
10:30	1 MORGAN T free throw 1 - 1 missed			
10:29				35 SEARLS V defensive rebound (2)
10:20		21-17	4	23 CLAYTON A 3pt FG , jump shot made (3)
10:20				4 MITCHELL S assist (1)
09:51				4 MITCHELL S substitution out
09:51				1 JAMES E substitution in
09:41	turnover shot clock (6)			
09:28				35 SEARLS V 2pt FG from turnover in the paint, layup blocked
09:28	24 DEER N block (1)			
09:24	9 POPE T defensive rebound (2)			
09:17	9 POPE T 2pt FG in the paint, driving layup missed			
09:14				23 CLAYTON A defensive rebound (1)
09:12				35 SEARLS V substitution out
09:12				10 HADAWAY A substitution in
09:12	1 MORGAN T substitution out			
09:12	24 DEER N substitution out			
09:12	11 GUMBS K substitution in			
09:12	30 TURNER C substitution in			
09:12	55 DRINNON D foul personal (2 - 4)			23 CLAYTON A foul drawn (1)
09:09				6 ELLIOTT E 2pt FG in the paint, layup blocked
09:09	23 O'GARRO J block (1)			
09:09				offensive rebound (7)
09:04	23 O'GARRO J steal (1)			23 CLAYTON A turnover lost ball (1)
09:01	55 DRINNON D 2pt FG from turnover in the paint, layup blocked			
09:01				10 HADAWAY A block (1)
08:59	offensive rebound (15)			
08:51	9 POPE T 2pt FG from turnover second chance in the paint, turnaround jump shot missed			
08:48				23 CLAYTON A defensive rebound (2)
08:40		21-20	1	23 CLAYTON A 3pt FG , jump shot made (6)
08:40				1 JAMES E assist (1)
08:05	23 O'GARRO J 2pt FG in the paint, layup made (2)	23-20	3	
08:05	11 GUMBS K assist (2)	-		
07:47		23-23	0	23 CLAYTON A 3pt FG , jump shot made (9)
07:47			-	1 JAMES E assist (2)
07:45	Timeout 30 Sec			
07:45		Timeou	l It media	1
07:45	9 POPE T substitution out			
07:45	23 O'GARRO J substitution out			
07:45	1 MORGAN T substitution in			
			1	
07:45	6 GREEN A substitution in			





Game Time	TXST	Score	Diff	ОНЮ
07:45				6 ELLIOTT E substitution out
07:45				3 BROWN A substitution in
07:45				13 PAVELETZKE J substitution in
07:17	30 TURNER C 2pt FG in the paint, layup made (4)	25-23	2	
07:17	11 GUMBS K assist (3)			
06:52	6 GREEN A foul shooting (1 - 5)			10 HADAWAY A foul drawn (1)
06:52				10 HADAWAY A free throw 1 - 2 missed
06:52				offensive dead ball rebound (1)
06:52	55 DRINNON D substitution out			
06:52	23 O'GARRO J substitution in			
06:52		25-24	1	10 HADAWAY A free throw 2 - 2 made (3)
06:21	1 MORGAN T 2pt FG in the paint, turnaround jump shot missed			
06:16	6 GREEN A offensive rebound (1)			
06:16	6 GREEN A 2pt FG second chance in the paint, tip-in layup missed			
06:15	6 GREEN A offensive rebound (2)			
06:15	6 GREEN A 2pt FG second chance in the paint, tip-in layup missed			
06:14				13 PAVELETZKE J defensive rebound (1)
06:08				10 HADAWAY A 3pt FG , jump shot missed
06:05	1 MORGAN T defensive rebound (4)			
05:44	11 GUMBS K 2pt FG in the paint, layup made (8)	27-24	3	
05:33				13 PAVELETZKE J 2pt FG in the paint, turnaround jump shot missed
05:29				10 HADAWAY A offensive rebound (3)
05:29		27-26	1	10 HADAWAY A 2pt FG second chance in the paint, tip-in layup made (5)
05:15	23 O'GARRO J 2pt FG in the paint, layup made (4)	29-26	3	
04:55				23 CLAYTON A 3pt FG , jump shot missed
04:51	23 O'GARRO J defensive rebound (5)			
04:41	30 TURNER C 2pt FG in the paint, layup missed			
04:38	23 O'GARRO J offensive rebound (6)			
04:33	6 GREEN A 2pt FG second chance in the paint, layup made (2)	31-26	5	
04:33	1 MORGAN T assist (2)			
04:33				Timeout 30 Sec
04:33				1 JAMES E substitution out
04:33				10 HADAWAY A substitution out
04:33				4 MITCHELL S substitution in
04:33				35 SEARLS V substitution in
04:09		31-28	3	35 SEARLS V 2pt FG in the paint, layup made (2)
03:41	11 GUMBS K foul drawn (2)			4 MITCHELL S foul personal (1 - 5)
03:41		Timeou	ıt media	
03:41	6 GREEN A substitution out			
03:41	9 POPE T substitution in			
03:37	1 MORGAN T turnover bad pass (2)			23 CLAYTON A steal (1)
03:14	1 MORGAN T steal (2)			35 SEARLS V turnover lost ball (1)
03:08	1 MORGAN T turnover lost ball (3)			3 BROWN A steal (2)
03:04	1 MORGAN T foul shooting (1 - 6)			3 BROWN A foul drawn (1)
03:04		31-29	2	3 BROWN A free throw fast break 1 - 2 made (1)
03:04				3 BROWN A free throw fast break 2 - 2 missed





Game Time	TXST	Score	Diff	ОНЮ
03:02	9 POPE T defensive rebound (3)			
02:33	30 TURNER C 2pt FG outside the paint, jump shot missed			
02:33	offensive rebound (22)			
02:32				3 BROWN A substitution out
02:32				0 SHELDON A substitution in
02:29	9 POPE T 2pt FG second chance in the paint, turnaround jump shot made (13)	33-29	4	
02:29	11 GUMBS K assist (4)			
02:12	9 POPE T foul shooting (2 - 7)			13 PAVELETZKE J foul drawn (3)
02:12				13 PAVELETZKE J free throw 1 - 2 missed
02:12				offensive dead ball rebound (2)
02:12	9 POPE T substitution out			
02:12	24 DEER N substitution in			
02:12				35 SEARLS V substitution out
02:12				10 HADAWAY A substitution in
02:12				13 PAVELETZKE J free throw 2 - 2 missed
02:10	1 MORGAN T defensive rebound (5)			
01:51	1 MORGAN T foul drawn (3)			4 MITCHELL S foul personal (2 - 6)
01:51				4 MITCHELL S substitution out
01:51				1 JAMES E substitution in
01:48	24 DEER N 2pt FG in the paint, layup missed			
01:44	24 DEER N offensive rebound (1)			
01:44	24 DEER N 2pt FG second chance in the paint, tip-in layup blocked			
01:44				0 SHELDON A block (1)
01:42				13 PAVELETZKE J defensive rebound (2)
01:38				23 CLAYTON A 3pt FG , jump shot missed
01:36	30 TURNER C defensive rebound (4)			
01:20	30 TURNER C 3pt FG , jump shot missed			
01:16	11 GUMBS K offensive rebound (3)			
01:13	11 GUMBS K turnover bad pass (2)			10 HADAWAY A steal (1)
01:04				0 SHELDON A 3pt FG from turnover, jump shot missed
01:02	1 MORGAN T defensive rebound (6)			
00:46	11 GUMBS K 2pt FG in the paint, layup missed			
00:44				defensive rebound (12)
00:45	24 DEER N substitution out			
00:45	6 GREEN A substitution in			
00:40		33-31	2	13 PAVELETZKE J 2pt FG fast break in the paint, layup made (7)
00:11	1 MORGAN T 2pt FG in the paint, layup made (4)	35-31	4	
		O OF PERIOD	1	





Ohio - 31

Officials: Les Jones, Nick Terry, Ben Stirt

				FG	3P	FT	Re	bou	nds	Fo	uls	ΤР	٨c	то	ет	Blo	cks	• /-
NO.	Name		Min	M-A	M-A	M-A	OR	DR	тот	PF	FD	16	AS	10	51	BS	ва	+/-
10	Aidan Hadaway	F	15:00	2-4	0-1	1-2	2	1	3	1	1	5	1	0	1	1	0	-3
23	AJ Clayton	F	17:23	3-7	3-7	0-0	0	2	2	0	1	9	0	1	1	0	0	-5
1	Elmore James 0	G	12:41	1-2	1-2	2-2	0	1	1	0	1	5	2	0	0	0	0	-4
3	AJ Brown 0	G	10:45	0-2	0-2	1-2	0	0	0	1	1	1	0	0	2	0	0	-5
13	Jackson Paveletzke	G	15:54	2-5	0-0	3-5	0	2	2	0	3	7	1	1	2	0	0	-6
0	Ajay Sheldon		09:15	1-2	0-1	0-0	0	0	0	0	0	2	0	0	1	1	0	1
4	Shereef Mitchell		07:19	0-1	0-1	0-0	0	0	0	2	0	0	1	0	0	0	0	0
35	Vic Searls		07:37	1-2	0-0	0-0	0	2	2	1	0	2	0	1	0	0	1	0
6	Elijah Elliott		04:06	0-2	0-1	0-0	0	0	0	1	0	0	0	0	0	0	1	2
Tean	1						1	1	2			0		0				
Tota	ls			10-27	4-15	7-11	3	9	12	6	7	31	5	3	7	2	2	-4
													Te	echn	ical	Foul	s: :N	ONE

FG

M-A

2-4

5-8

2-6

3-6

2-3

0-1

0-2

1-3

Min

11:07

17:46

07:36

04:06

04:49

F 18:33

F

F 17:21

G 18:42

G

3P

M-A

0-0

2-3

0-1 0-0

0-0 0-0 3

0-0 0-0 0 0 0 2 0 0 0 0 0 0 1 -1

0-0 0-0

15-33 2-4 3-5

0-0 2-2

0-0 0-0

3

2 3

3

4

6 0

1

1

1 0 1

2 0 2 1 0

2 0 2

11 16 27 7 6

0 0 4 2 2 0 0 0 2

1 2 8 4 2 0 0 0 7

0 0 0 0

0

4 0 0 1 1 0

2

0

35

0 0 0 0 0

8 9 3

0 0 1 1

1

	Shooting By Period											
1 st	FG%	10-27	37.0%									
	3PT%	4-15	26.7%									
	FT%	7-11	63.6%									
GM	FG%	10-27	37.0%									
	3PT%	4-15	26.7%									
	FT%	7-11	63.6%									

Dead Ball Rebounds: 2, 0

Texas	St.	- 35	
-------	-----	------	--

NO. Name

Tyrel Morgan

Christian Turner

Kaden Gumbs

Joshua O'Garro

Drue Drinnon

Austin Green

24 Nate Deer

Tylan Pope

1

9

30

11

23

55

6

Team

Totals

FT Rebounds Fouls Blocks то ST TΡ AS +/-OR DR TOT PF FD M-A BS BA 0-1 1 5 6 1 3 4 2 3 2 0 0 8 1-2 0 3 3 2 1 13 0 1 0 0 0 2

Shooti	ng By Pe	eriod
1 st FG%	15-33	45.5%
3PT%	2-4	50.0%
FT%	3-5	60%
GM FG%	15-33	45.5%
3PT%	2-4	50.0%
FT%	3-5	60.0%

Dead Ball Rebounds: 0, 0

	OHIO	TXST								
		-	Points from	TXST	Period I	ov Pe	riod S	corina		
Biggest lead	2 (1 st 13:48)	7 (1 st 11:14)	Turnovers	3	0		1st	TOT		
Best Scoring Run	6(1 st 8:40)	9(1 st 11:14)	Paint	12	26			2nd		
Lead Changes	6		Second Chance	2	9	OHIO	31	34	65	
Times Tied	2		Fast Breaks	5	2	туст	05		74	
Time with Lead	01:33	17:01	Bench	4	2	TXST	35	39	74	

2 Technical Fouls::NONE

2 4

-3

2

3





Officials: Les Jones, Nick Terry, Ben Stirt

Period 2

Quarter Starte	ers:					
TXST	1 Morgan T 9 F	Pope T	11 Gumbs K		23 O'Garro J	30 Turner C
оню	1 James E 3 E	Brown A	10 Hadaway A	N Contraction of the second se	13 Paveletzke J	23 Clayton A
Game Time	TXST		Score	Diff		ОНЮ
20:00	6 GREEN A substitution out					
20:00	9 POPE T substitution in					
20:00					0 SHELDON A substitution of	out
20:00					3 BROWN A substitution in	
19:33			35-33	2	3 BROWN A 2pt FG outside	the paint, jump shot made (3)
19:18	11 GUMBS K 2pt FG in the paint, pull up jump s	hot made (10)	37-33	4		
18:52					3 BROWN A 2pt FG outside	the paint, jump shot missed
18:49	1 MORGAN T defensive rebound (7)					
18:35	23 O'GARRO J 2pt FG in the paint, floating jump	o shot missed				
18:30	9 POPE T offensive rebound (4)					
18:30	9 POPE T 2pt FG second chance in the paint, ti missed	p-in layup				
18:28	9 POPE T offensive rebound (5)					
18:28	9 POPE T 2pt FG second chance in the paint, til (15)	p-in layup made	39-33	6		
18:22			39-36	3	23 CLAYTON A 3pt FG fast	break, jump shot made (12)
18:22					13 PAVELETZKE J assist (2)
18:01	30 TURNER C turnover lost ball (3)				10 HADAWAY A steal (2)	
17:58	30 TURNER C foul shooting (1 - 1)				10 HADAWAY A foul drawn	(2)
17:58			39-37	2	10 HADAWAY A free throw	fast break 1 - 2 made (6)
17:58					10 HADAWAY A free throw	fast break 2 - 2 missed
17:55					1 JAMES E offensive rebour	nd (2)
17:54			39-40	-1	3 BROWN A 3pt FG second	chance, jump shot made (6)
17:54					1 JAMES E assist (3)	
17:20	1 MORGAN T 3pt FG , jump shot missed					
17:17					3 BROWN A defensive rebo	und (1)
17:08					3 BROWN A 2pt FG in the pa	aint, layup blocked
17:08	9 POPE T block (1)					
17:08					offensive rebound (15)	
16:53					13 PAVELETZKE J 2pt FG s missed	econd chance in the paint, layup
16:50	9 POPE T defensive rebound (6)					
16:37	1 MORGAN T 2pt FG outside the paint, jump sh	ot missed				
16:33					23 CLAYTON A defensive re	ebound (3)
16:30					3 BROWN A turnover lost ba	all (1)
16:10	30 TURNER C 2pt FG from turnover in the pain	t, layup made (6)	41-40	1		
16:10	9 POPE T assist (1)					
16:04	30 TURNER C foul shooting (2 - 2)				10 HADAWAY A foul drawn	(3)
16:04			41-41	0	10 HADAWAY A free throw	fast break 1 - 2 made (7)
16:04	30 TURNER C substitution out					
16:04	6 GREEN A substitution in					
16:04					1 JAMES E substitution out	
16:04					3 BROWN A substitution out	t
16:04					0 SHELDON A substitution i	n





Game Time	TXST	Score	Diff	ОНЮ
16:04				4 MITCHELL S substitution in
16:04		41-42	-1	10 HADAWAY A free throw fast break 2 - 2 made (8)
16:04				10 HADAWAY A substitution out
16:04				35 SEARLS V substitution in
15:43		Timeou	t media	
15:38	1 MORGAN T 2pt FG in the paint, layup missed			
15:37	9 POPE T offensive rebound (7)			
15:37	9 POPE T foul drawn (2)			23 CLAYTON A foul shooting (1 - 1)
15:37	9 POPE T free throw 1 - 2 missed			
15:37	offensive dead ball rebound (1)			
15:37	1 MORGAN T substitution out			
15:37	55 DRINNON D substitution in			
15:37	9 POPE T free throw 2 - 2 made (16)	42-42	0	
15:15				23 CLAYTON A 3pt FG , jump shot missed
15:12	6 GREEN A defensive rebound (3)			
14:52	9 POPE T 2pt FG in the paint, layup made (18)	44-42	2	
14:43		44-44	0	4 MITCHELL S 2pt FG outside the paint, pull up jump shot made (2)
14:13	55 DRINNON D 2pt FG in the paint, jump shot made (2)	46-44	2	
14:08	9 POPE T foul shooting (3 - 3)			13 PAVELETZKE J foul drawn (4)
14:08		46-45	1	13 PAVELETZKE J free throw fast break 1 - 2 made (8)
14:08	9 POPE T substitution out			
14:08	30 TURNER C substitution in			
14:08				13 PAVELETZKE J free throw fast break 2 - 2 missed
14:08	defensive rebound (34)			
14:07	30 TURNER C foul drawn (1)			35 SEARLS V foul personal (2 - 2)
14:07				13 PAVELETZKE J substitution out
14:07				6 ELLIOTT E substitution in
13:50	23 O'GARRO J foul drawn (1)			6 ELLIOTT E foul personal (2 - 3)
13:37	55 DRINNON D 3pt FG , jump shot made (5)	49-45	4	
13:37	11 GUMBS K assist (5)			
13:20				23 CLAYTON A substitution out
13:20				10 HADAWAY A substitution in
13:07	11 GUMBS K steal (1)			10 HADAWAY A turnover bad pass (1)
13:03	11 GUMBS K 2pt FG fast break from turnover in the paint, driving layup made (12)	51-45	6	
12:44	55 DRINNON D foul personal (3 - 4)			35 SEARLS V foul drawn (1)
12:44	23 O'GARRO J substitution out			
12:44	1 MORGAN T substitution in			
12:44	30 TURNER C substitution out			
12:44	5 SARAGBA B substitution in			
12:29				10 HADAWAY A 2pt FG in the paint, layup missed
12:26	5 SARAGBA B defensive rebound (1)			
12:20	11 GUMBS K 2pt FG outside the paint, jump shot missed			
12:15				4 MITCHELL S defensive rebound (1)
12:09				6 ELLIOTT E 3pt FG , jump shot missed
12:09	6 GREEN A defensive rebound (4)			
12:08	6 GREEN A foul drawn (1)			10 HADAWAY A foul personal (2 - 4)
12:08	55 DRINNON D substitution out			
12:08	23 O'GARRO J substitution in			





Game Time	TXST	Score	Diff	ОНЮ
11:50	5 SARAGBA B 2pt FG in the paint, dunk, blocked			
11:50				10 HADAWAY A block (2)
11:48	offensive rebound (37)			
11:48		Timeou	ut media	·
11:48				0 SHELDON A substitution out
11:48				4 MITCHELL S substitution out
11:48				6 ELLIOTT E substitution out
11:48				1 JAMES E substitution in
11:48				3 BROWN A substitution in
11:48				13 PAVELETZKE J substitution in
11:43	1 MORGAN T foul drawn (4)			1 JAMES E foul personal (1 - 5)
11:22	11 GUMBS K 2pt FG second chance in the paint, jump shot missed			
11:19				10 HADAWAY A defensive rebound (4)
11:09	6 GREEN A foul personal (2 - 5)			35 SEARLS V foul drawn (2)
11:09	5 SARAGBA B substitution out			
11:09	6 GREEN A substitution out			
11:09	9 POPE T substitution in			
11:09	30 TURNER C substitution in			
11:00				35 SEARLS V 2pt FG in the paint, layup missed
10:58	1 MORGAN T defensive rebound (8)			
10:51	9 POPE T 2pt FG in the paint, layup missed			
10:49	9 POPE T offensive rebound (8)			
10:49	9 POPE T foul drawn (3)			10 HADAWAY A foul shooting (3 - 6)
10:49	9 POPE T free throw 1 - 2 made (19)	52-45	7	
10:49	9 POPE T free throw 2 - 2 made (20)	53-45	8	
10:49				35 SEARLS V substitution out
10:49				23 CLAYTON A substitution in
10:29		53-48	5	1 JAMES E 3pt FG , jump shot made (8)
10:29				23 CLAYTON A assist (1)
10:12	9 POPE T foul drawn (4)			1 JAMES E foul personal (2 - 7)
10:12	9 POPE T 1&1 free throw 1 missed			
10:11				13 PAVELETZKE J defensive rebound (3)
09:57				13 PAVELETZKE J 3pt FG , jump shot missed
09:53	9 POPE T defensive rebound (9)			
09:27	23 O'GARRO J 2pt FG in the paint, layup missed			
09:23	9 POPE T offensive rebound (10)			
09:23	9 POPE T 2pt FG second chance in the paint, tip-in layup made (22)	55-48	7	
09:07		55-50	5	23 CLAYTON A 2pt FG in the paint, layup made (14)
09:07				10 HADAWAY A assist (2)
08:37	9 POPE T 2pt FG in the paint, layup made (24)	57-50	7	
08:37	30 TURNER C assist (3)			
08:37	Timeout 30 Sec			
08:37		Timeou	ut media	
08:37	23 O'GARRO J substitution out			
08:37	55 DRINNON D substitution in			
08:20		57-53	4	10 HADAWAY A 3pt FG , jump shot made (11)
08:20				3 BROWN A assist (1)
07:47	55 DRINNON D foul drawn (1)		1	10 HADAWAY A foul shooting (4 - 8)





Official Basketball Play by Play - Second Half Ohio at Texas St. 11/24/24 The HTC Center, Conway, SC

2024-25 Men's Basketball

Game Time	TXST	Score	Diff	OHIO
07:47			t media	
07:47	55 DRINNON D free throw 1 - 2 made (6)	58-53	5	
07:47	55 DRINNON D free throw 2 - 2 made (7)	59-53	6	
07:17				23 CLAYTON A 3pt FG , jump shot missed
07:14	30 TURNER C defensive rebound (5)			
06:46	55 DRINNON D 3pt FG , jump shot missed			
06:43				3 BROWN A defensive rebound (2)
06:39		59-55	4	1 JAMES E 2pt FG fast break in the paint, driving layup made (10)
06:05	30 TURNER C foul drawn (2)			13 PAVELETZKE J foul shooting (1 - 9)
06:05	30 TURNER C free throw 1 - 2 made (7)	60-55	5	
06:05				3 BROWN A substitution out
06:05				4 MITCHELL S substitution in
06:05	30 TURNER C free throw 2 - 2 made (8)	61-55	6	
05:49				23 CLAYTON A 3pt FG , jump shot missed
05:46				1 JAMES E offensive rebound (3)
05:45	9 POPE T foul shooting (4 - 6)			23 CLAYTON A foul drawn (2)
05:45		61-56	5	23 CLAYTON A free throw 1 - 2 made (15)
05:45	9 POPE T substitution out	01.00		
05:45	23 O'GARRO J substitution in			
05:45		61-57	4	23 CLAYTON A free throw 2 - 2 made (16)
05:25	30 TURNER C 2pt FG in the paint, layup made (10)	63-57	6	
05:25	1 MORGAN T assist (3)	00 01	Ŭ	
05:13				4 MITCHELL S 2pt FG in the paint, layup blocked
05:13	1 MORGAN T block (1)			4 MITOTILLE 3 2011 G III the paint, layup blocked
05:10				4 MITCHELL S offensive rebound (2)
05.10				13 PAVELETZKE J 2pt FG second chance in the paint, jump
05:04				shot missed
05:03				23 CLAYTON A offensive rebound (4)
05:03	11 GUMBS K foul shooting (2 - 7)			23 CLAYTON A foul drawn (3)
05:03		63-58	5	23 CLAYTON A free throw 1 - 2 made (17)
05:03		63-59	4	23 CLAYTON A free throw 2 - 2 made (18)
04:36	30 TURNER C 2pt FG outside the paint, pull up jump shot made (12)	65-59	6	
04:26		65-61	4	13 PAVELETZKE J 2pt FG in the paint, layup made (10)
03:52	55 DRINNON D 2pt FG in the paint, hook shot made (9)	67-61	6	
03:41	23 O'GARRO J foul shooting (1 - 8)			10 HADAWAY A foul drawn (4)
03:41		Timeou	t media	
03:41		67-62	5	10 HADAWAY A free throw 1 - 2 made (12)
03:41		67-63	4	10 HADAWAY A free throw 2 - 2 made (13)
03:11	23 O'GARRO J 3pt FG , jump shot missed			
03:11	30 TURNER C offensive rebound (6)			
03:11	30 TURNER C foul drawn (3)			23 CLAYTON A foul shooting (2 - 10)
03:11	30 TURNER C free throw 1 - 2 made (13)	68-63	5	
03:11	30 TURNER C free throw 2 - 2 missed			
03:08	1 MORGAN T offensive rebound (9)			
03:00	23 O'GARRO J 2pt FG second chance in the paint, layup made (6)	70-63	7	
03:00	1 MORGAN T assist (4)			
02:46				4 MITCHELL S substitution out
	1		1	ı





Game Time	TXST	Score	Diff	ОНЮ
02:46				0 SHELDON A substitution in
02:38				1 JAMES E 3pt FG , jump shot missed
02:36	1 MORGAN T defensive rebound (10)			
02:22	1 MORGAN T 2pt FG in the paint, floating jump shot made (6)	72-63	9	
02:08	1 MORGAN T foul shooting (2 - 9)			13 PAVELETZKE J foul drawn (5)
02:08		72-64	8	13 PAVELETZKE J free throw 1 - 2 made (11)
02:08		72-65	7	13 PAVELETZKE J free throw 2 - 2 made (12)
01:58	jump ball situation			
01:40	11 GUMBS K 2pt FG in the paint, layup blocked			
01:40				23 CLAYTON A block (1)
01:36				23 CLAYTON A defensive rebound (5)
01:28				10 HADAWAY A 3pt FG , jump shot missed
01:25	1 MORGAN T defensive rebound (11)			
01:22	23 O'GARRO J 2pt FG in the paint, layup missed			
01:19				13 PAVELETZKE J defensive rebound (4)
01:12	23 O'GARRO J steal (2)			0 SHELDON A turnover bad pass (1)
00:56	11 GUMBS K 2pt FG from turnover in the paint, layup missed			
00:53				0 SHELDON A defensive rebound (1)
00:52	55 DRINNON D steal (1)			0 SHELDON A turnover bad pass (2)
00:50	55 DRINNON D foul drawn (2)			23 CLAYTON A foul personal (3 - 11)
00:50	55 DRINNON D free throw 1 - 2 made (10)	73-65	8	
00:50	55 DRINNON D free throw 2 - 2 made (11)	74-65	9	
00:42				0 SHELDON A 3pt FG , jump shot missed
00:38	23 O'GARRO J defensive rebound (7)			
00:12	11 GUMBS K 2pt FG in the paint, turnaround jump shot missed			
00:09				10 HADAWAY A defensive rebound (5)
00:06				23 CLAYTON A 3pt FG , jump shot missed
00:05	defensive rebound (48)			
	EN	D OF GAME		
	TXS	T 74-65 OHIO)	





Ohio - 34

Officials: Les Jones, Nick Terry, Ben Stirt

			FG	3P	FT	Re	Rebounds		Rebounds I		Rebounds Fo		Fo	uls	ΤР	10	то	ет	Blo	cks	+/-
NO.	Name	Min	M-A	M-A	M-A	OR	DR	тот	PF	FD	IF	AS	10	51	BS	ва	+/-				
10	Aidan Hadaway F	17:16	1-3	1-2	5-6	0	2	2	3	З	8	1	1	1	1	0	0				
23	AJ Clayton F	17:29	2-6	1-5	4-4	1	2	3	3	2	9	1	0	0	1	0	-1				
1	Elmore James G	15:44	2-3	1-2	0-0	2	0	2	2	0	5	1	0	0	0	0	1				
3	AJ Brown G	09:39	2-4	1-1	0-0	0	2	2	0	0	5	1	1	0	0	1	5				
13	Jackson Paveletzke G	17:41	1-4	0-1	3-4	0	2	2	1	2	5	1	0	0	0	0	0				
0	Ajay Sheldon	07:02	0-1	0-1	0-0	0	1	1	0	0	0	0	2	0	0	0	-8				
4	Shereef Mitchell	07:35	1-2	0-0	0-0	1	1	2	0	0	2	0	0	0	0	1	-8				
35	Vic Searls	05:15	0-1	0-0	0-0	0	0	0	1	2	0	0	0	0	0	0	-9				
6	Elijah Elliott	02:19	0-1	0-1	0-0	0	0	0	1	0	0	0	0	0	0	0	-5				
Team					1	0	1			0		0									
Tota	ls		9-25	4-13	12-14	5	10	15	11	9	34	5	4	1	2	2	-5				

Shooting By Period											
2 nd FG%	9-25	36.0%									
3PT%	4-13	30.8%									
FT%	12-14	85.7%									
GM FG%	9-25	36.0%									
3PT%	4-13	30.8%									
FT%	12-14	85.7%									

Dead Ball Rebounds: 0, 0

Texas St 39

Technical Fouls::NONE

			FG	3P	FT	Rebounds		Rebounds Fouls		ΤР	10	то	ет	Blocks		+/-	
NO.	Name	Min	M-A	M-A	M-A	OR	DR	тот	PF	FD	IF	73	10	51	BS	BA	T/
1	Tyrel Morgan F	17:07	1-4	0-1	0-0	1	4	5	1	1	2	2	0	0	1	0	-2
9	Tylan Pope F	11:16	4-6	0-0	3-5	5	2	7	2	3	11	1	0	0	1	0	-4
30	Christian Turner F	16:29	3-3	0-0	3-4	1	1	2	2	3	9	1	1	0	0	0	4
11	Kaden Gumbs G	20:00	2-7	0-0	0-0	0	0	0	1	0	4	1	0	1	0	1	5
23	Joshua O'Garro G	16:32	1-5	0-1	0-0	0	1	1	1	1	2	0	0	1	0	0	7
6	Austin Green	04:55	0-0	0-0	0-0	0	2	2	1	1	0	0	0	0	0	0	6
55	Drue Drinnon	12:06	3-4	1-2	4-4	0	0	0	1	2	11	0	0	1	0	0	9
5	Bessanty Saragba	01:35	0-1	0-0	0-0	0	1	1	0	0	0	0	0	0	0	1	0
Team					1	2	3			0		0					
Tota	ls		14-30	1-4	10-13	8	13	21	9	11	39	5	1	3	2	2	5
Technical Fact																	

Shooti	ng By Pe	eriod
2 nd FG%	14-30	46.7%
3PT%	1-4	25.0%
FT%	10-13	76.9%
GM FG%	14-30	46.7%
3PT%	1-4	25.0%
FT%	10-13	76.9%

Dead Ball Rebounds: 1, 0

	OHIO	TXST	
		1731	Points from
Biggest lead	1 (2 nd 17:54)	o (and a aa)	
Biggestiedd	1 (2.13 17.54)	9 (2.22)	Turnovers
Best Scoring Run	7(2 nd 17:54)	7(2 nd 10:49)	Paint
Lead Changes	2	ļ	Second Chance
Times Tied	3	3	Fast Breaks
Time with Lead	02:11	16:07	Bench

OHIO TX 1 6 24 6 7 1 e 2 9 2 1

Technical Fouls::NONE

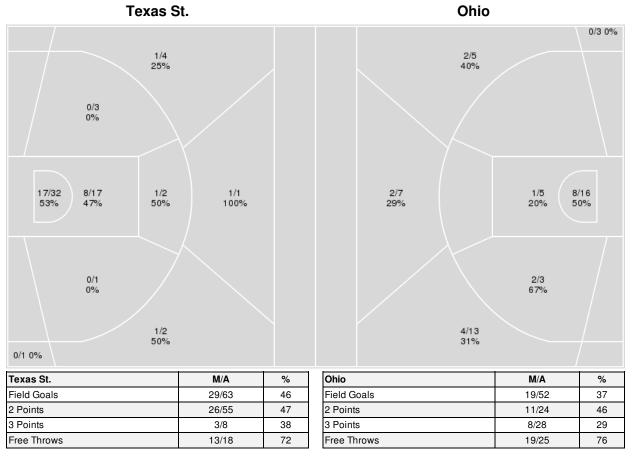
ST	Period k	oy Pe	riod S	coring
6		-	2nd	TOT
24 0	оню	31	34	65
2	TXST	35	39	74







{ Players => 0, 1, 3, 4, 5, 6, 7, 10, 11, 13, 14, 15, 21, 23, 35; } FG Types => All; Results => All;





Ohio

No	Name	Mi	ns	Sc	ore	Points Diff		Points	per Min	er Min Assists		Rebounds		Steals		Turn	overs
NO	Name	On	Off	On	Off	On	Off	On	Off	On	Off	On	Off	On	Off	On	Off
0	Ajay Sheldon	16:17	23:43	24 - 31	41 - 43	-7	-2	1.47	1.73	3	7	12	15	2	6	4	3
1	Elmore James	28:25	11:35	48 - 51	17 - 23	-3	-6	1.69	1.47	9	1	24	3	5	3	5	2
3	AJ Brown	20:24	19:36	33 - 33	32 - 41	0	-9	1.62	1.63	7	3	12	15	6	2	3	4
4	Shereef Mitchell	14:54	25:06	25 - 33	40 - 41	-8	-1	1.68	1.59	1	9	6	21	3	5	2	5
6	Elijah Elliott	06:25	33:35	11 - 14	54 - 60	-3	-6	1.71	1.61	3	7	5	22	0	8	2	5
10	Aidan Hadaway	32:16	07:44	54 - 57	11 - 17	-3	-6	1.67	1.42	9	1	25	2	6	2	6	1
13	Jackson Paveletzke	33:35	06:25	54 - 60	11 - 14	-6	-3	1.61	1.71	7	3	22	5	8	0	5	2
23	AJ Clayton	34:52	05:08	60 - 66	5 - 8	-6	-3	1.72	0.97	10	0	24	3	7	1	6	1
35	Vic Searls	12:52	27:08	16 - 25	49 - 49	-9	0	1.24	1.81	1	9	5	22	3	5	2	5

Texas St.

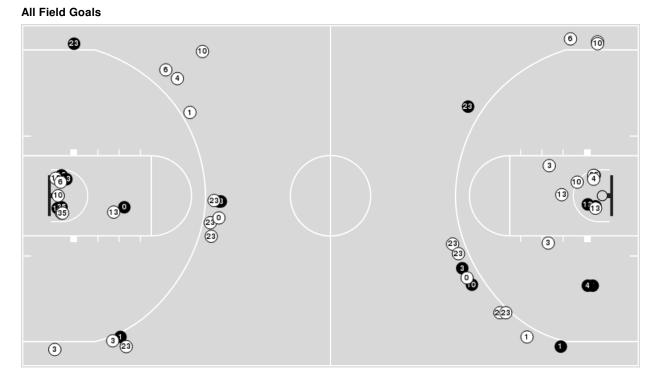
No	Name	Mi	ns	Sc	ore	Point	s Diff	Points	per Min	Assists		Rebounds		Steals		Turn	overs
NO	Name	On	Off	On	Off	On	Off	On	Off	On	Off	On	Off	On	Off	On	Off
1	Tyrel Morgan	35:40	04:20	62 - 56	12 - 9	6	3	1.74	2.77	11	2	45	3	4	2	10	0
5	Bessanty Saragba	01:35	38:25	0 - 0	74 - 65	0	9	0.00	1.93	0	13	3	45	0	6	0	10
6	Austin Green	09:44	30:16	20 - 11	54 - 54	9	0	2.05	1.78	3	10	11	37	1	5	0	10
9	Tylan Pope	22:23	17:37	42 - 44	32 - 21	-2	11	1.88	1.82	8	5	23	25	3	3	8	2
11	Kaden Gumbs	38:42	01:18	74 - 62	0 - 3	12	-3	1.91	0.00	13	0	47	1	6	0	9	1
23	Joshua O'Garro	34:18	05:42	61 - 57	13 - 8	4	5	1.78	2.28	11	2	43	5	6	0	10	0
24	Nate Deer	04:06	35:54	7 - 5	67 - 60	2	7	1.71	1.87	1	12	8	40	0	6	2	8
30	Christian Turner	33:50	06:10	62 - 56	12 - 9	6	3	1.83	1.95	12	1	40	8	6	0	9	1
55	Drue Drinnon	19:42	20:18	42 - 34	32 - 31	8	1	2.13	1.58	6	7	20	28	4	2	2	8



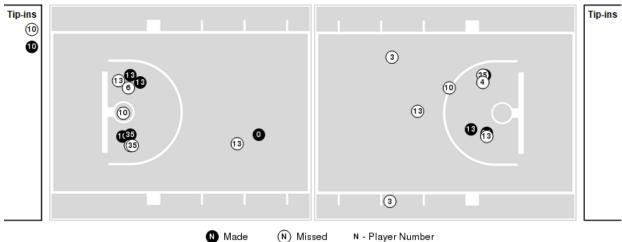


$Players => 0, 1, 3, 4, 5, 6, 7, 10, 11, 13, 14, 15, 21, 23, 35 FG \ Types => All Results => All Players => Al$





Blow Up Chart



Ohio	M/A	%	Ohio	M/A	%
Field Goals	19/52	37	Points in the Paint	18 (9 / 21)	43
2 Points	11/24	46	Fast Break Points	14 (9/12)	75
3 Points	8/28	29	Second Chance Points	9 (6/9)	67
Free Throws	19/25	76	Effective FG%	44	

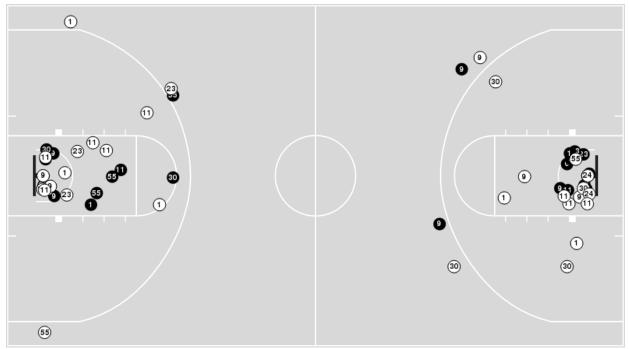




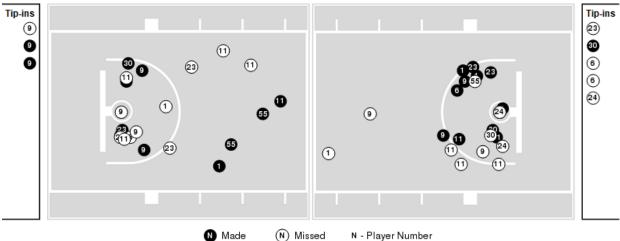
$Players => 0, 1, 2, 4, 5, 6, 9, 11, 14, 22, 23, 24, 30, 55 FG \ Types => All Results => All \ Players => A$

Texas St.









) Made (N) Missed N - Pl

Texas St.	M/A	%	Texas St.	M/A	%
Field Goals	29/63	46	Points in the Paint	50 (25 / 49)	51
2 Points	26/55	47	Fast Break Points	4 (3/3)	100
3 Points	3/8	38	Second Chance Points	19 (11/20)	55
Free Throws	13/18	72	Effective FG%	48	•





Ohio

Lineup	Quarter On	Time On	Quarter Off	Time Off	Time on Court	Score	Score Diff	Reb	Stl	Тоv	Ass	PPP
1- James E/ 3- Brown A/ 10- Hadaway A/ 13- Paveletzke J/ 23- Clayton A/	1	20:00	1	14:28	05:32	7-10	-3	3	3	1	2	0.7883
0- Sheldon A/ 4- Mitchell S/ 10- Hadaway A/ 13- Paveletzke J/ 35- Searls V/	1	14:28	1	11:51	02:37	5-4	1	1	1	0	0	0.9398
0- Sheldon A/ 4- Mitchell S/ 6- Elliott E/ 23- Clayton A/ 35- Searls V/	1	11:51	1	09:51	02:00	5-7	-2	1	0	0	1	1.6667
0- Sheldon A/ 1- James E/ 6- Elliott E/ 23- Clayton A/ 35- Searls V/	1	09:51	1	09:12	00:39	0-0	0	1	0	0	0	0.0000
0- Sheldon A/ 1- James E/ 6- Elliott E/ 10- Hadaway A/ 23- Clayton A/	1	09:12	1	07:45	01:27	6-2	4	2	0	1	2	2.0000
1- James E/ 3- Brown A/ 10- Hadaway A/ 13- Paveletzke J/ 23- Clayton A/	1	07:45	1	04:33	03:12	3-8	-5	2	0	0	0	0.7732
3- Brown A/ 4- Mitchell S/ 13- Paveletzke J/ 23- Clayton A/ 35- Searls V/	1	04:33	1	02:32	02:01	3-0	3	0	2	1	0	1.0417
0- Sheldon A/ 4- Mitchell S/ 13- Paveletzke J/ 23- Clayton A/ 35- Searls V/	1	02:32	1	02:12	00:20	0-2	-2	0	0	0	0	0.0000
0- Sheldon A/ 4- Mitchell S/ 10- Hadaway A/ 13- Paveletzke J/ 23- Clayton A/	1	02:12	1	01:51	00:21	0-0	0	0	0	0	0	0.0000
0- Sheldon A/ 1- James E/ 10- Hadaway A/ 13- Paveletzke J/ 23- Clayton A/	1	01:51	2	20:00	01:51	2-2	0	2	1	0	0	0.6667
1- James E/ 3- Brown A/ 10- Hadaway A/ 13- Paveletzke J/ 23- Clayton A/	2	20:00	2	16:04	03:56	10-6	4	4	1	1	2	1.5823
0- Sheldon A/ 4- Mitchell S/ 10- Hadaway A/ 13- Paveletzke J/ 23- Clayton A/	2	16:04	2	16:04	00:00	1-0	1	0	0	0	0	2.2727
0- Sheldon A/ 4- Mitchell S/ 13- Paveletzke J/ 23- Clayton A/ 35- Searls V/	2	16:04	2	14:07	01:57	3-5	-2	0	0	0	0	1.0417
0- Sheldon A/ 4- Mitchell S/ 6- Elliott E/ 23- Clayton A/ 35- Searls V/	2	14:07	2	13:20	00:47	0-3	-3	0	0	0	0	0.0000
0- Sheldon A/ 4- Mitchell S/ 6- Elliott E/ 10- Hadaway A/ 35- Searls V/	2	13:20	2	11:48	01:32	0-2	-2	1	0	1	0	0.0000
1- James E/ 3- Brown A/ 10- Hadaway A/ 13- Paveletzke J/ 35- Searls V/	2	11:48	2	10:49	00:59	0-2	-2	1	0	0	0	0.0000
1- James E/ 3- Brown A/ 10- Hadaway A/ 13- Paveletzke J/ 23- Clayton A/	2	10:49	2	06:05	04:44	10-7	3	2	0	0	3	1.6667
1- James E/ 4- Mitchell S/ 10- Hadaway A/ 13- Paveletzke J/ 23- Clayton A/	2	06:05	2	02:46	03:19	8-10	-2	3	0	0	0	2.1978
0- Sheldon A/ 1- James E/ 10- Hadaway A/ 13- Paveletzke J/ 23- Clayton A/	2	02:46	2	00:00	02:46	2-4	-2	4	0	2	0	0.2907





Texas St.

Lineup	Quarter On	Time On	Quarter Off	Time Off	Time on Court	Score	Score Diff	Reb	Stl	Τον	Ass	PPP
1- Morgan T/ 9- Pope T/ 11- Gumbs K/ 23- O'Garro J/ 30- Turner C/	1	20:00	1	14:28	05:32	10-7	3	6	1	4	3	1.0121
1- Morgan T/ 11- Gumbs K/ 23- O'Garro J/ 30- Turner C/ 55- Drinnon D/	1	14:28	1	11:51	02:37	4-5	-1	5	0	1	0	1.0000
1- Morgan T/9- Pope T/11- Gumbs K/24- Deer N/55- Drinnon D/	1	11:51	1	10:30	01:21	7-2	5	2	0	0	1	2.4306
1- Morgan T/ 9- Pope T/ 23- O'Garro J/ 24- Deer N/ 55- Drinnon D/	1	10:30	1	09:12	01:18	0-3	-3	1	0	1	0	0.0000
9- Pope T/ 11- Gumbs K/ 23- O'Garro J/ 30- Turner C/ 55- Drinnon D/	1	09:12	1	07:45	01:27	2-6	-4	1	1	0	1	1.0000
1- Morgan T/ 6- Green A/ 11- Gumbs K/ 30- Turner C/ 55- Drinnon D/	1	07:45	1	06:52	00:53	2-0	2	0	0	0	1	2.0000
1- Morgan T/ 6- Green A/ 11- Gumbs K/ 23- O'Garro J/ 30- Turner C/	1	06:52	1	03:41	03:11	6-5	1	5	0	0	1	1.5000
1- Morgan T/ 9- Pope T/ 11- Gumbs K/ 23- O'Garro J/ 30- Turner C/	1	03:41	1	02:12	01:29	2-1	1	2	1	2	1	0.6667
1- Morgan T/ 11- Gumbs K/ 23- O'Garro J/ 24- Deer N/ 30- Turner C/	1	02:12	1	00:45	01:26	0-0	0	5	0	1	0	0.0000
1- Morgan T/ 6- Green A/ 11- Gumbs K/ 23- O'Garro J/ 30- Turner C/	1	00:45	2	20:00	00:45	2-2	0	0	0	0	0	2.0000
1- Morgan T/ 9- Pope T/ 11- Gumbs K/ 23- O'Garro J/ 30- Turner C/	2	20:00	2	16:04	03:56	6-10	-4	4	0	1	1	1.0000
1- Morgan T/ 6- Green A/ 9- Pope T/ 11- Gumbs K/ 23- O'Garro J/	2	16:04	2	15:37	00:27	0-1	-1	1	0	0	0	0.0000
6- Green A/ 9- Pope T/ 11- Gumbs K/ 23- O'Garro J/ 55- Drinnon D/	2	15:37	2	14:08	01:29	5-3	2	1	0	0	0	2.0492
6- Green A/ 11- Gumbs K/ 23- O'Garro J/ 30- Turner C/ 55- Drinnon D/	2	14:08	2	12:44	01:24	5-0	5	1	1	0	1	2.5000
1- Morgan T/ 5- Saragba B/ 6- Green A/ 11- Gumbs K/ 55- Drinnon D/	2	12:44	2	12:08	00:36	0-0	0	2	0	0	0	0.0000
1- Morgan T/ 5- Saragba B/ 6- Green A/ 11- Gumbs K/ 23- O'Garro J/	2	12:08	2	11:09	00:59	0-0	0	1	0	0	0	0.0000
1- Morgan T/ 9- Pope T/ 11- Gumbs K/ 23- O'Garro J/ 30- Turner C/	2	11:09	2	08:37	02:32	6-5	1	4	0	0	1	1.8072
1- Morgan T/9- Pope T/11- Gumbs K/30- Turner C/55- Drinnon D/	2	08:37	2	05:45	02:52	4-6	-2	1	0	0	0	1.4493
1- Morgan T/ 11- Gumbs K/ 23- O'Garro J/ 30- Turner C/ 55- Drinnon D/	2	05:45	2	00:00	05:45	13-9	4	6	2	0	2	1.3320





hio									
Lineup	Time	Score	Score Diff	Pts/Min	Reb	Stl	Tov	Ass	PPP
1- James E/ 3- Brown A/ 10- Hadaway A/ 13- Paveletzke J/ 23- Clayton A/	17:24	30-31	-1	1.7241	11	4	2	7	1.1962
0- Sheldon A/ 1- James E/ 10- Hadaway A/ 13- Paveletzke J/ 23- Clayton A/	04:37	4-6	-2	0.8664	6	1	2	0	0.4049
1- James E/ 4- Mitchell S/ 10- Hadaway A/ 13- Paveletzke J/ 23- Clayton A/	03:19	8-10	-2	2.4121	3	0	0	0	2.1978
0- Sheldon A/ 4- Mitchell S/ 6- Elliott E/ 23- Clayton A/ 35- Searls V/	02:47	5-10	-5	1.7964	1	0	0	1	1.6667
0- Sheldon A/ 4- Mitchell S/ 10- Hadaway A/ 13- Paveletzke J/ 35- Searls V/	02:37	5-4	1	1.9108	1	1	0	0	0.9398
0- Sheldon A/ 4- Mitchell S/ 13- Paveletzke J/ 23- Clayton A/ 35- Searls V/	02:17	3-7	-4	1.3139	0	0	0	0	0.9036
3- Brown A/ 4- Mitchell S/ 13- Paveletzke J/ 23- Clayton A/ 35- Searls V/	02:01	3-0	3	1.4876	0	2	1	0	1.0417
0- Sheldon A/ 4- Mitchell S/ 6- Elliott E/ 10- Hadaway A/ 35- Searls V/	01:32	0-2	-2	0.0000	1	0	1	0	0.0000
0- Sheldon A/ 1- James E/ 6- Elliott E/ 10- Hadaway A/ 23- Clayton A/	01:27	6-2	4	4.1379	2	0	1	2	2.0000
1- James E/ 3- Brown A/ 10- Hadaway A/ 13- Paveletzke J/ 35- Searls V/	00:59	0-2	-2	0.0000	1	0	0	0	0.0000
0- Sheldon A/ 1- James E/ 6- Elliott E/ 23- Clayton A/ 35- Searls V/	00:39	0-0	0	0.0000	1	0	0	0	0.0000
0- Sheldon A/ 4- Mitchell S/ 10- Hadaway A/ 13- Paveletzke J/ 23- Clayton A/	00:21	1-0	1	2.8571	0	0	0	0	1.1364





Lineup	Time	Score	Score Diff	Pts/Min	Reb	Stl	Tov	Ass	PPP
1- Morgan T/ 9- Pope T/ 11- Gumbs K/ 23- O'Garro J/ 30- Turner C/	13:29	24-23	1	1.7800	16	2	7	6	1.0811
1- Morgan T/ 11- Gumbs K/ 23- O'Garro J/ 30- Turner C/ 55- Drinnon D/	08:22	17-14	3	2.0319	11	2	1	2	1.235
1- Morgan T/ 6- Green A/ 11- Gumbs K/ 23- O'Garro J/ 30- Turner C/	03:56	8-7	1	2.0313	5	0	0	1	1.600
1- Morgan T/ 9- Pope T/ 11- Gumbs K/ 30- Turner C/ 55- Drinnon D/	02:52	4-6	-2	1.3953	1	0	0	0	1.449
6- Green A/ 9- Pope T/ 11- Gumbs K/ 23- O'Garro J/ 55- Drinnon D/	01:29	5-3	2	3.3708	1	0	0	0	2.049
9- Pope T/ 11- Gumbs K/ 23- O'Garro J/ 30- Turner C/ 55- Drinnon D/	01:27	2-6	-4	1.3793	1	1	0	1	1.000
1- Morgan T/ 11- Gumbs K/ 23- O'Garro J/ 24- Deer N/ 30- Turner C/	01:26	0-0	0	0.0000	5	0	1	0	0.000
6- Green A/ 11- Gumbs K/ 23- O'Garro J/ 30- Turner C/ 55- Drinnon D/	01:24	5-0	5	3.5714	1	1	0	1	2.500
1- Morgan T/ 9- Pope T/ 11- Gumbs K/ 24- Deer N/ 55- Drinnon D/	01:21	7-2	5	5.1852	2	0	0	1	2.430
1- Morgan T/ 9- Pope T/ 23- O'Garro J/ 24- Deer N/ 55- Drinnon D/	01:18	0-3	-3	0.0000	1	0	1	0	0.000
1 - Morgan T/ 5 - Saragba B/ 6 - Green A/ 11 - Gumbs K/ 23 - O'Garro J/	00:59	0-0	0	0.0000	1	0	0	0	0.00
1- Morgan T/ 6- Green A/ 11- Gumbs K/ 30- Turner C/ 55- Drinnon D/	00:53	2-0	2	2.2642	0	0	0	1	2.00
1- Morgan T/ 5- Saragba B/ 6- Green A/ 11- Gumbs K/ 55- Drinnon D/	00:36	0-0	0	0.0000	2	0	0	0	0.00
1- Morgan T/ 6- Green A/ 9- Pope T/ 11- Gumbs K/ 23- O'Garro J/	00:27	0-1	-1	0.0000	1	0	0	0	0.00

